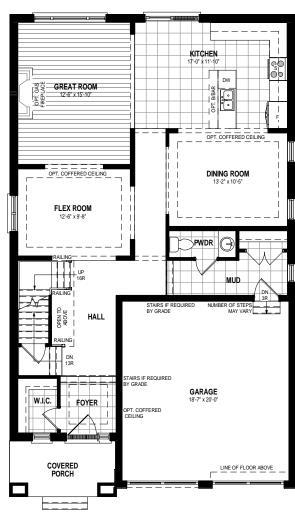
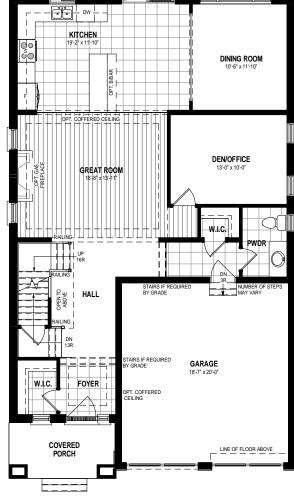


BASEMENT FLOOR PLAN



MAIN FLOOR PLAN 1,221 SQ.FT



ALT. MAIN FLOOR PLAN 1,221 SQ.FT

* If elevation 'B' is chosen, room sizes may vary

* Fridge, stove, dishwasher, and laundry washer/dryer are not included in contract

* Bulkheads and chases may be needed as per HVAC design.

* Specifications and plans are subject to change without notice E. & O.E..

* Actual usable floor space may vary from that stated.

* Plans may be reversed depending on location.

* Illustrations depicted are an artist's concept of the completed building only.

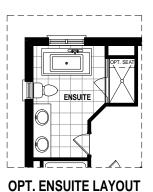
 * Illustrations may show optional features, including landscaping and walkway treatments, which may not be included in the base price.

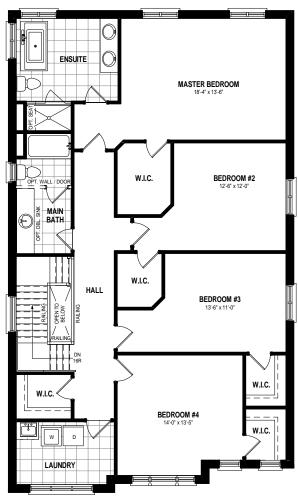
* Ask your Freure sales representative for more information.

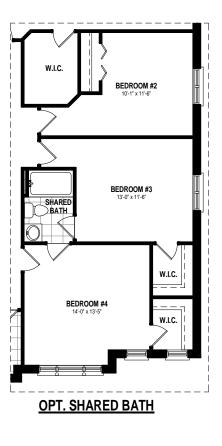


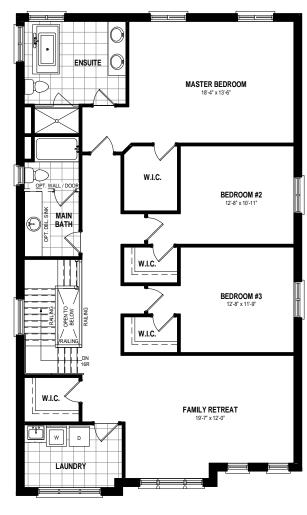
(4 BEDROOM LAYOUT) - 2,895 SQ.FT EDGEWOOD (3 BDRM W/ FAM RET) - 2,895 SQ.FT HOMES











SECOND FLOOR PLAN W/ FAMILY RETREAT 1,674 SQ.FT

SECOND FLOOR PLAN W/ 4 BEDROOMS 1,674 SQ.FT

- * If elevation 'B' is chosen, room sizes may vary
- * Fridge, stove, dishwasher, and laundry washer/dryer are not included in contract
- * Bulkheads and chases may be needed as per HVAC design.
- * Specifications and plans are subject to change without notice E. & O.E..
- * Actual usable floor space may vary from that stated.
- * Plans may be reversed depending on location.
- * Illustrations depicted are an artist's concept of the completed building only.
- * Illustrations may show optional features, including landscaping and walkway treatments,
- which may not be included in the base price.
- * Ask your Freure sales representative for more information.

Page updated on October 20, 2017



(4 BEDROOM LAYOUT) - 2,895 SQ.FT EDGEWOOD (3 BDRM W/ FAM RET) - 2,895 SQ.FT HOMES







FRONT ELEVATION 'B'

- * If elevation 'B' is chosen, room sizes may vary
- * Fridge, stove, dishwasher, and laundry washer/dryer are not included in contract
- * Bulkheads and chases may be needed as per HVAC design.
 * Specifications and plans are subject to change without notice E. & O.E..
- * Actual usable floor space may vary from that stated.
- * Plans may be reversed depending on location.
- * Illustrations depicted are an artist's concept of the completed building only.
- * Illustrations may show optional features, including landscaping and walkway treatments,
- which may not be included in the base price.
- * Ask your Freure sales representative for more information.

Page updated on October 20, 2017



(4 BEDROOM LAYOUT) - 2,895 SQ.FT EDGEWOOD (3 BDRM W/ FAM RET) - 2,895 SQ.FT FREURE

